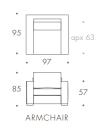
ſ. BRANCU

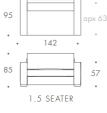


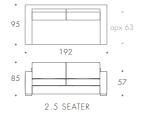
The Brancusi range provides supreme comfort coupled with a versatile and sophisticated design. Classic proportions are enhanced with detailed stitching effects and exposed show feet for a prevailing element of luxury. The large back and seat cushions are filled with foam-wrapped feather and down.



THE SOFA & CHAIR COMPANY LONDON

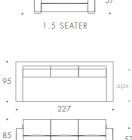






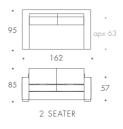
2:

STOOL 01



3 SEATER

57



95 . 257 . 85 57 3.5 SEATER

BRANCUSI

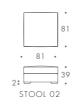
ARMCHAIR	97 W x 95 D x 85 H
1.5 SEATER	142 W x 95 D x 85 H
2 SEATER	162 W x 95 D x 85 H
2.5 SEATER	192 W x 95 D x 85 H
3 SEATER	227 W x 95 D x 85 H
3.5 SEATER	257 W x 95 D x 85 H
STOOL 01	75 W x 55 D x 39 H
STOOL 02	81 W x 81 D x 39 H
STOOL 02	91 W x 91 D x 39 H


Seat Dimensions



4-5 ROSLIN ROAD LONDON W3 8DH 0208 993 4415 www.thesofaandchair.co.uk

55 39





ALL MODELS ARE FULLY CUSTOMISABLE IN A RANGE OF FABRICS, LEATHERS AND FINISHES. CONTACT ONE OF OUR SALES ADVISORS TO DISCUSS YOUR REQUIREMENTS. © THE SOFA AND CHAIR COMPANY LTD.